

Electric - Qmax 25 m<sup>3</sup>/h - (110 USgpm) - Hmax 23 m (75 ft)

Code: 8381063912



Indicative picture of the product

## **Product Data**

Suction port

Threaded - 1"1/2 ISO 228 (BSP)

Delivery port

Threaded - 1"1/2 ISO 228 (BSP)

Qmax

25 m<sup>3</sup>/h - 416 l/min (110 USgpm)

⊔may

23 m (75 ft)

Solids handling

20 mm (0.8")

Motor power

2.2 kW - 3 HP

Motor type

IEC standard

Winding for inverters

**Cast iron frame** 

Motor brand

**WEG W22 Premium** 

Weight

40 kg (88 lb)

## Close-coupled self-priming centrifugal pump with electric motor

## Characteristics

The J series self-priming centrifugal pumps are used in applications where a rapid priming capacity is required from demanding suction heights combined with the ability to transfer and manage polluted fluids, dirty and abrasives with suspended large diameter solids. The system is based on an inspectable pump casing which also acts as a water tank allowing a first quick priming without auxiliary systems, simplifying management of the system and reducing the time for maintenance. Within the physically permitted suction height limits, J pumps are a more comfortable and reliable solution than submersible pumps and vertical submersed impeller pumps.

## **Benefits**

#### 1) Rapid self-priming

Without foot valve up to a height of 7.5 m (24.5 ft)

#### 2) High resistance

To abrasive liquids which are turbid and sandy

#### 3) Semi-open impeller

High thickness casting impact resistant

#### 4) Wear plate

Easily replaceable cast iron wear plate, front to the impeller

#### 5) Easy maintenance

Removable front cover for direct access to the impeller

## **Applications**

#### Industry:

clean, dirty, sandy, muddy, neutral, alkaline, acidic liquids; low viscous petroleum products, solvents even if dirty; milk of lime, caustic soda; washing, cooling, recirculation, smoke scrubbing.

#### Treatment:

pumping polluted corrosive wastewater containing sand, mud or solids in suspension; dosing neutralizing liquids; pumping out settled sludge.

#### Naval

loading and unloading; bilge pumping; washing, firefighting, stripping, sanitary duty and circulation.

#### Agriculture:

surface irrigation; liquid manure oxygenation; transfer and spraying liquid manure or fertilizers; distribution of liquid animal feed; transfer of wine must; washing.

Varisco S.r.I. has certified its Quality, Environment and Safety Management System in accordance with the requirements of the international standard ISO 9001-14001-45001, recognized by the Lloyd Register.



## **Performance Curves**

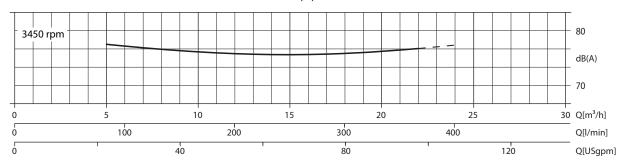
Test according to UNI EN ISO 9906 standard - level 2B

Test liquid: clean water, density 1.000 kg/m<sup>3</sup> Spherical solids handling: D.20 mm (0.8") Priming time 3.450 rpm: 20s from 1,5 m (5 ft)

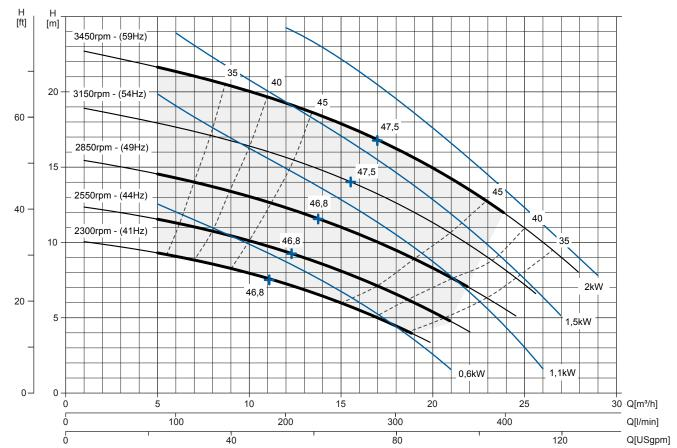
Installed power: 2.2 kW - 3 HP

## **Noise curve**

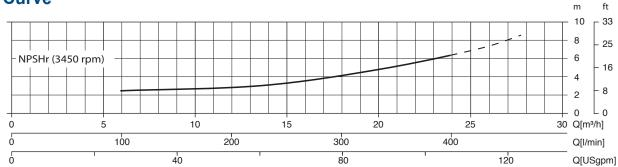
dB(A)=max noise level at 1 m



## **Multiple speed curve**



## **NPSHr Curve**





## **TECHNICAL DATA**

_		
п	 100	-
~	 111	T)

Pump model	J 1-110 K10
Qmax [3.450 rpm]	25 m³/h - 416 l/min (110 USgpm)
Hmax [3.450 rpm]	23 m (75 ft)
Suction port	Threaded - 1"1/2 ISO 228 (BSP)
Delivery port	Threaded - 1"1/2 ISO 228 (BSP)
Impeller type	Semi-open. 3 vanes
Solids handling	20 mm (0.8")
Casing	ASTM A351 CF3M stainless steel
Impeller	ASTM A351 CF3M stainless steel
Wear plate	AISI 316L stainless steel
Non-return valve	Check-valve. FKM
Shaft	SAF 2205 stainless steel
Mechanical seal	Silicon carbide / Silicon carbide
Elastomers	FKM
Lubrication	Grease

#### Motor

Mains supply (Three-phase)	220 VD/380 VY ± 5%	230 VD/400 VY ± 10%	240 VD/415 VY ± 5%	260 VD/460 VY ± 10%	280 VD/480 VY ± 5%
Frequency (Nominal speed)	50	Hz ± 3% / 2.900 rp	om	60 Hz ± 3%	/ 3.450 rpm
Absorbed current	7.91/4.58 A	7.75/4.45 A	7.56/4.37 A	6.89/3.89 A	6.9/4.03 A
Starting Current Is/In	7.1	7.5	8	8.4	8.6
Efficiency (100%)	85.9% ( IE3 )	85.9% ( IE3 )	86.5% ( IE3 )	86.5% ( IE3 )	86.5% ( IE3 )
Model		,	WEG W22 Premium	1	
Standards			IEC 60034-1		
Construction	Cast iron. TEFC				
Mounting arrangement			IM 2101 B34		
No. poles			2		
Rated power			2.2 kW - 3 HP		
Degree of protection			IP55		
Markings			CE. UL. CSA. EAC		
Insulation class/Temperature			F/80°K		
Duty type		Variable - su	Continuous - S1 itable for inverter us	e (30-60 Hz)	
Temperature sensors		PT	ΓC, available as opti	on	

## Arrangement

Model	Close-coupled N
Dimensions	171 x 517 x 239 mm (6.73 x 20.34 x 9.39")
Painting	Polyurethan enamel, average thickness of 100 μm
Color	RAL 5010 blue (standard)
Features	Close-coupled with rigid coupling "N"
Height connection	0.17 m (0.55 ft)

#### Options

Flanged ports DN40 PN16 EN1092-2 Type B	cod. 10042259
Flanged ports 1"1/2 ANSI B16.1 Class 125 R.F.	cod. 10042817
Automatic mechanical seal greaser	cod. 10008316
Integrated VSD motor inverter	Available by 2021

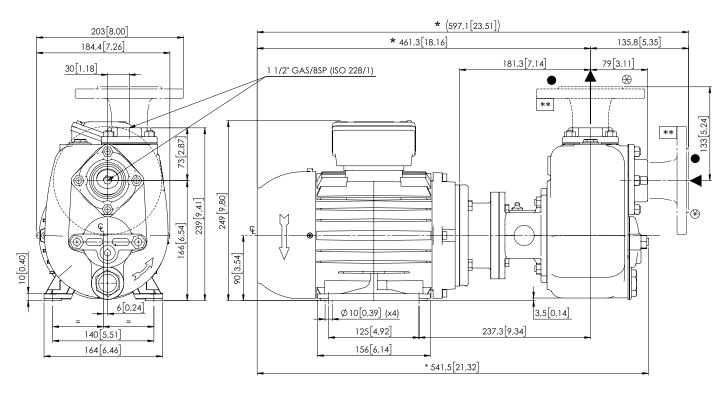
#### Weigh

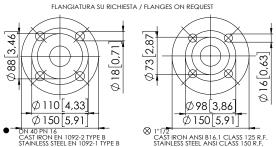
Net weight	40 kg (88 lb)	



## **DIMENSIONS**

mm [in]





## **PACKAGING DIMENSIONS**

#### **Dimensions**

JE 1-110 K10 NT22 (L x W x H mm) Gross weight (pump + packing) 720 x 270 x 480 + BOX 44 Kg

